

Invisacta

The wide range of concealed hinges



WARNING!

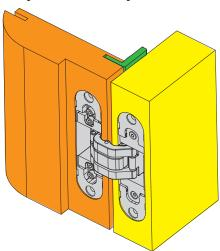
INSTALLATION DEVICE PROTECTED BY PATENT

Only (by) using **INVISACTA**, you can avoid to **cut the cover strips** (in green), thanks to the only 21 mm depth of the hull on the frame side (fig. 1), and **at the same time** install the hinge in the middle of the door thickness (fig. 2) **making the door become both left and right, that means reversible** (fig. 3).

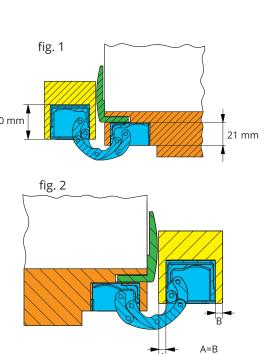


There are unoriginal INVISACTA hinges on the market; that don't have the license to use OTLAV patent.

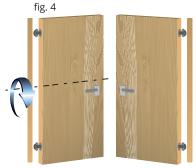
Producing doors as shown herein, with unoriginal **INVISACTA** hinges, **means** to make an injury to OTLAV patent rights, injury which is punishable both civilly and criminally.



European Patent EP-B-2719851 16/04/2014







INVISACTA
hinge is
reversible,
which makes
the door
reversible also
vertically (fig. 4).

Since **1956**, thanks to our hinges, more than **1,000,000,000** doors are moving in **80 countries** all over the world.



OTLAV S.p.A produces and sells hinges for doors and windows and other accessories for frames.

Founded in 1956 by entrepreneur Angelo Padovan, Otlav has produced **more than 2,2 billion of hinges since 1956.**

Thanks to almost 100 filed patents, Otlav ensures high quality standards and is present with its wide range of products in more than **80 countries worldwide**.

OTLAV new factory was inaugurated in 2007, in Via Angelo Padovan 2 in Santa Lucia di Piave (TV), in an area of 45,000 square meters, 19,500 of which are covered.

Following the opening of the first office in March 1956, OTLAV has nowadays found its perfect location to face the challenges of the new millennium. "OAMH" "Otlav Automatic Material Handling"is a project developed after five years of research and studies all around the world; a technological jewel created by designing at first the best logistical location, and then a subsequent lay out, and eventually the container to cover these structures: an unmistakable technological masterpiece, which is 20 meters high.

Rationalization of space, optimization of logistics and integrated use of automation: all of these account for respectively the flow or transportation of materials and the streaming of information. The goal is to cut costs by making the produced hinges increasingly competitive with an unparalleled level of quality.

OTLAV group companies





In 1990 Otlav creates Myrtus in Maniago (PN), Friuli. The company is specialized in galvanic treatments.

Founded 2002 in Romania is focused on some high-tech producing processes.



As required by European regulations and by Regulation (EU) No. 305/2011 all OTLAV hinges are subjected to stringent resistance tests to check performance both during the design phase and regularly during manufacturing.

The I.U.S. (Intensive Use Simulator) is the testing system used in the OTLAV Test Laboratories.

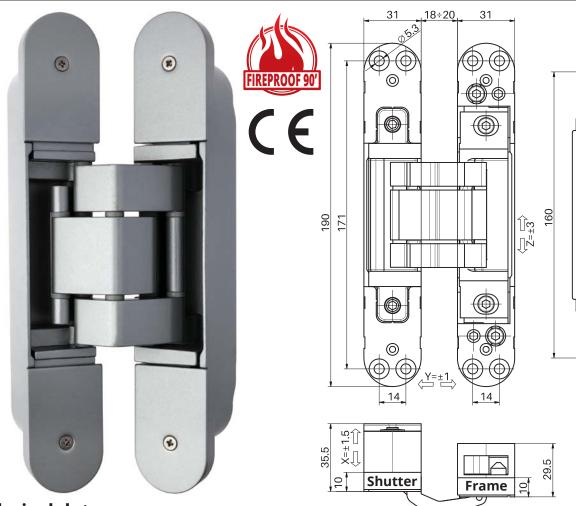
EC Certificates and Performance Declarations

Tests on the hinges are also carried out at external bodies able to certify that the company manufactures according to rigid, systematically monitored production plans and that the products pass the tests envisaged by the standard UNI EN 1935/2004: they are thereby able to issue, if needed, the EC certificate or certify the data provided by OTLAV in the "performance declarations".



View of the OTLAV test laboratories I.U.S. (Intensive Use Simulator)

IN310190 3D invisible hinge for 120 kg. doors

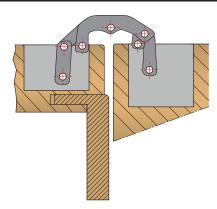


Capacity*	120 Kg.
Hinge height	190 mm
Width shutter side	31 mm
Width frame side	31 mm
Depth shutter side	35,5 mm
Depth frame side	29,5 mm
Door opening angle	180°

Side adjustment	± 1,5 mm
Height adjustment	± 3 mm
Depth adjustment	± 1 mm

^{*} Tested with 90x210 cm doors equipped with two hinges. For more information on the number of hinges to be used according to the weight and dimension of the door, please see the loading charts available on the website www.otlav.it.





- Movement on **7 junction fulcrums** equipped with bearing in plastic HT with high resistance and long life.
- Equipped with **3-way adjustments** that can be settled by means of just one 4 mm hex-spanner. Once installed, the door has natural sinking, Invisacta hinge allows to set the door back to the start position.
- The hinge can be fitted with door closing devices.
- Outer casings protect the inner junction fulcrums against rubble coming from door installation works.
- The clamping screws, placed in the outer casings, are not used for hinge adjustment, therefore they remain stable for a long time.
- **CE certified** according European Assessment Document 020001-01-0405
- Fireproof certified 90' according UNI-EN 1634-1
- Material of levers: aluminum.
- Material of casing: zamak.
- Caps available to conceal the screws.

Finishing



IN310190V703 Satinized Silver Plated



IN310190VN03 Satinized Nickel Plated



IN3101909N03 Matt Black Plastified



IN3101909P03 White Matt RAL 9016



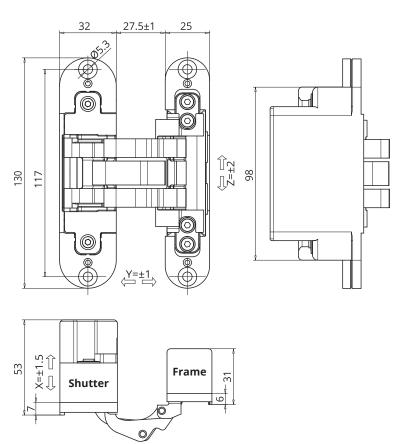
IN310190VD03
Polished Crome



IN310190VO03 Polished Gold

IN570130 3D offset concealed hinge for 60 kg. doors



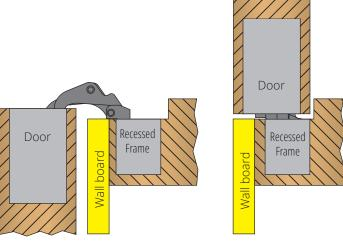


Capacity*	60 Kg.
Hinge height	130 mm
Width shutter side	32 mm
Width frame side	25 mm
Depth shutter side	53 mm
Depth frame side	31 mm
Door opening angle	180°

Side adjustment	± 1.5 mm
Height adjustment	± 2 mm
Depth adjustment	± 1 mm

^{*} Tested with 90x210 cm doors equipped with two hinges. For more information on the number of hinges to be used according to the weight and dimension of the door, please see the loading charts available on the website www.otlav.it.





- The hinge is suitable to be installed on doors where frame is recessed to accept application of wall board to match.
- · Material of casing: zamak.
- · Material of levers: aluminum.
- The hinge is reversible, if mounted in the center of the door thickness, allow the reversibility of the door, thus enabling the optimization of the stock and logistics at installation.
- Movement on 7 junction fulcrums equipped with bearing in plastic HT with high resistance and long life.
- Equipped with **3-way adjustments** that can be settled by means of just one hex-spanner. Once installed, the door has natural sinking, Invisacta hinge allows to set the door back to the start position.
- Outer casings protect the inner junction fulcrums against rubble coming from door installation works.
- The clamping screws, placed in the outer casings, are not used for hinge adjustment, therefore they remain stable for a long time.
- Caps available to conceal the screws.

Finishing

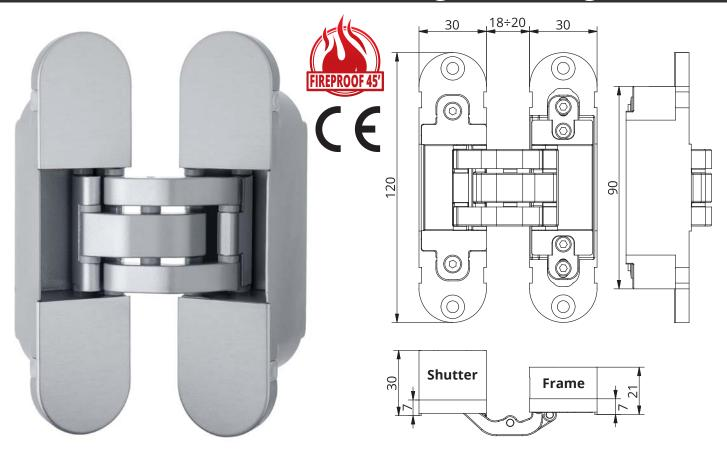


IN570130V702 Satinized Silver Plated



IN570130VN02 Satinized Nickel Plated

IN303120 3D invisible hinge for 80 kg. doors

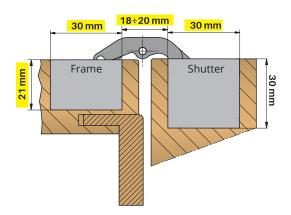


Capacity*	80 Kg.
Hinge height	120 mm
Width shutter side	30 mm
Width frame side	30 mm
Depth shutter side	30 mm
Depth frame side	21 mm
Door opening angle	180°

Side adjustment	± 1 mm
Height adjustment	± 2 mm
Depth adjustment	± 1 mm

^{*} Tested with 90x210 cm doors equipped with two hinges. For more information on the number of hinges to be used according to the weight and dimension of the door, please see the loading charts available on the website www.otlav.it.





- The hinge is reversible, if mounted in the center of the door thickness, allow the reversibility of the door, thus enabling the optimization of the stock and logistics at installation.
- Movement on **7 junction fulcrums** equipped with bearing in plastic HT with high resistance and long life.
- Equipped with **3-way adjustments** that can be settled by means of just one 3 mm hex-spanner. Once installed, the door has natural sinking, Invisacta hinge allows to set the door back to the start position.
- Outer casings protect the inner junction fulcrums against rubble coming from door installation works.
- The clamping screws, placed in the outer casings, are not used for hinge adjustment, therefore they remain stable for a long time.
- The hinge can be fitted with door closing devices.
- Material of levers: aluminum.
- · Material of casing: zamak.
- **CE certified** according European Assessment Document 020001-01-0405
- Fireproof certified 45' according UNI-EN 1634-1
- Aluminum caps available to conceal the screws.

Finishing

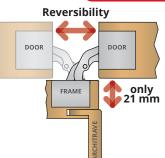


Hinge IN303120V702
Caps GC300010J102
Satinized Silver Plated



Hinge IN303120VN02
Caps GC300010J202
Satinized Nickel Plated



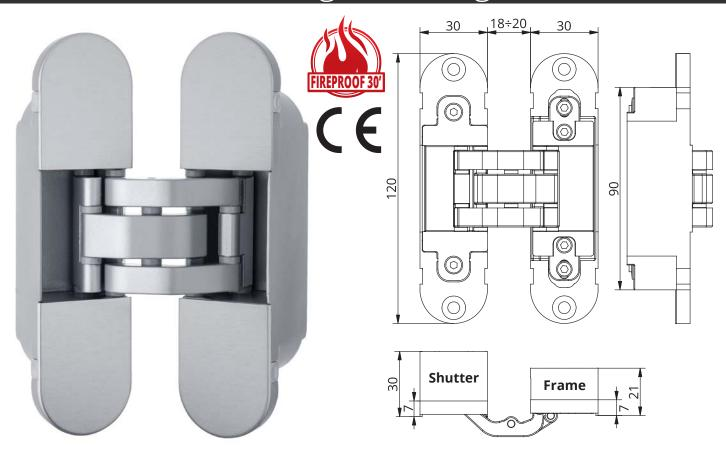


IN303 hinge allows at the same time:

Reversibility of the door with hinge mounted in the center of the door thickness.

No need to cut the architrave thanks to only 21 mm of frame slot depth-Patented FP-B2719851.

IN300120 3D hinge for 60 kg. doors



Capacity*	60 Kg.
Hinge height	120 mm
Width shutter side	30 mm
Width frame side	30 mm
Depth shutter side	30 mm
Depth frame side	21 mm
Door opening angle	180°

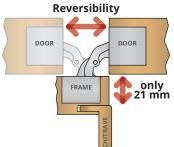
Side adjustment	± 1 mm
Height adjustment	± 2 mm
Depth adjustment	± 1 mm

^{*} Tested with 90x210 cm doors equipped with two hinges. For more information on the number of hinges to be used according to the weight and dimension of the door, please see the loading charts available on the website www.otlav.it.



- The hinge is reversible, if mounted in the center of the door thickness, allow the reversibility of the door, thus enabling the optimization of the stock and logistics at installation.
- Movement on **7 junction fulcrums** equipped with bearing in plastic HT with high resistance and long life.
- Equipped with **3-way adjustments** that can be settled by means of just one 3 mm hex-spanner. Once installed, the door has natural sinking, Invisacta hinge allows to set the door back to the start position.
- Material of hinge: zamak.
- The hinge can be fitted with door closing devices.
- Outer casings protect the inner junction fulcrums against rubble coming from door installation works.
- The clamping screws, placed in the outer casings, are not used for hinge adjustment, therefore they remain stable for a long time.
- · Material of hinge: ZAMAK.
- **CE certified** according European Assessment Document 020001-01-0405
- Fireproof certified 30' according UNI-EN 1634-2.
- **Aluminum caps** available to conceal the screws.





IN300 hinge allows at the same time:

Reversibility of the door with hinge mounted in the center of the door thickness.

No need to cut the architrave thanks to only 21 mm of frame slot depth-Patented EP-B2719851.

Finishing



Hinge IN300120V702
Caps GC300010J102
Satinized Silver Plated



Hinge **IN3001209P02**Caps **GC3000109P02**White Matt RAI 9016



Hinge IN300120BO02
Caps GC3000109R02
Bronze Plated



Hinge IN3001209N02 Caps GC3000109N02 Matt Black Plastified



Hinge **IN300120VN02**Caps **GC300010J202**Satinized Nickel Plated



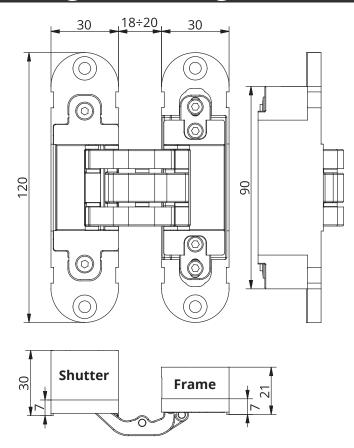
Hinge **IN300120H004**Caps **GC300010J102**Zinc Plated



Hinge IN300120802 Caps GC300010JO05 Polished Gold

IN305120 3D invisible hinge for 40 kg. doors



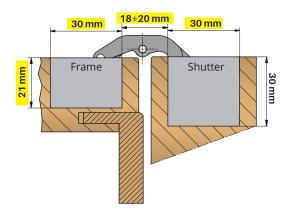


40 Kg.
120 mm
30 mm
30 mm
30 mm
21 mm
180°

Side adjustment	± 1 mm
Height adjustment	± 2 mm
Depth adjustment	± 1 mm

^{*} Tested with 90x210 cm doors equipped with two hinges. For more information on the number of hinges to be used according to the weight and dimension of the door, please see the loading charts available on the website www.otlav.it.





- The hinge is reversible, if mounted in the center of the door thickness, allow the reversibility of the door, thus enabling the optimization of the stock and logistics at installation.
- Movement on **7 junction fulcrums** equipped with bearing in plastic HT with high resistance and long life.
- Equipped with **3-way adjustments** that can be settled by means of just one 3 mm hex-spanner. Once installed, the door has natural sinking, Invisacta hinge allows to set the door back to the start position.
- Material of hinge: ZAMAK.
- Material of casing: thermoplastic polymer.
- Outer casings protect the inner junction fulcrums against rubble coming from door installation works.
- The clamping screws, placed in the outer casings, are not used for hinge adjustment, therefore they remain stable for a long time.
- Aluminum caps available to conceal the screws.

Finishing



Hinge IN305120V702
Caps GC300010J102
Satinized Silver Plated



Hinge IN305120VN02
Caps GC300010J202
Satinized Nickel Plated



Hinge IN305120H002
Caps GC300010J102
7inc Plated



only 21 mm

Reversibility

IN305 hinge allows at the same time:

Reversibility of the door with hinge mounted in the center of the door

thickness.

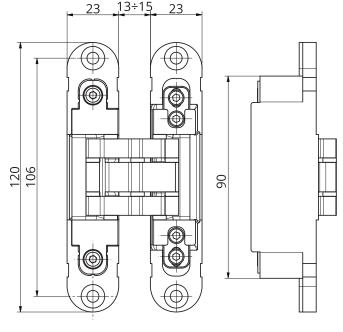
No need to cut the architrave thanks to only 21 mm of frame slot depth. Patented EP-B2719851.

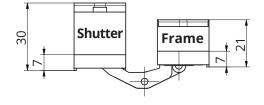
IN230120 3D invisible hinge for 60 kg. doors









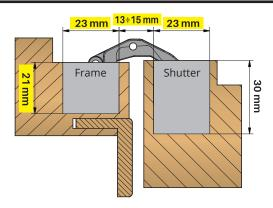


Capacity*	60 Kg.
Hinge height	120 mm
Width shutter side	23 mm
Width frame side	23 mm
Depth shutter side	30 mm
Depth frame side	21 mm
Door opening angle	180°

Side adjustment	± 1 mm
Height adjustment	± 2 mm
Depth adjustment	± 1 mm

^{*} Tested with 90x210 cm doors equipped with two hinges. For more information on the number of hinges to be used according to the weight and dimension of the door, please see the loading charts available on the website www.otlav.it.





- A 21 mm depth slot on the frame side makes it unique and enables its perfect integration in reduced spaces. No need to cut the architrave which can be flush mounted.
- Movement on **7 junction fulcrums** equipped with bearing in plastic HT with high resistance and long life.
- Equipped with **3-way adjustments** that can be settled by means of just one 3 mm hex-spanner. Once installed, the door has natural sinking, Invisacta hinge allows to set the door back to the start position.
- The hinge is reversible.
- The hinge can be fitted with door closing devices.
- Outer casings protect the inner junction fulcrums against rubble coming from door installation works.
- The clamping screws, placed in the outer casings, are not used for hinge adjustment, therefore they remain stable for a long time.
- · Material of hinge: ZAMAK.
- **CE certified** according European Assessment Document 020001-01-0405
- Fireproof certified 30' according UNI-EN 1634-2
- Aluminum caps available to conceal the screws.

Finishing



Hinge IN230120V702
Caps GC230010J102
Satinized Silver Plated



Hinge IN230120VN02
Caps GC230010J202
Satinized Nickel Plated



Hinge **IN2301209P02**Caps **GC2300109P02**White Matt RAL 9016



Hinge IN2301209N02 Caps GC2300109N02 Matt Black Plastified



Hinge IN230120H004
Caps GC230010J102
Zinc Plated



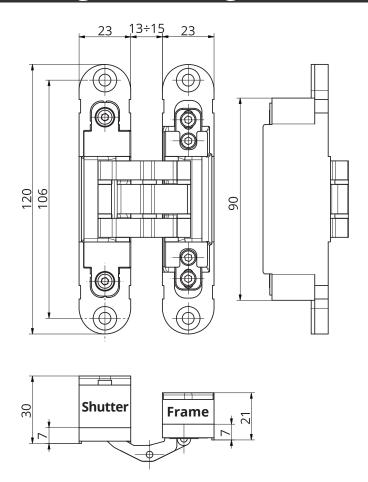
Hinge IN230120BO02 Caps GC2300109R02 Bronze Plated



Hinge IN230120802 Caps GC230010JO05 Polished Gold

IN235120 3D invisible hinge for 40 kg. doors



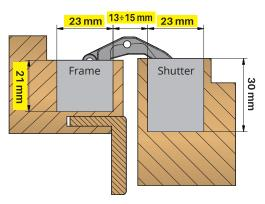


Capacity*	40 Kg.
Hinge height	120 mm
Width shutter side	23 mm
Width frame side	23 mm
Depth shutter side	30 mm
Depth frame side	21 mm
Door opening angle	180°

Side adjustment	± 1 mm
Height adjustment	± 2 mm
Depth adjustment	± 1 mm

^{*} Tested with 90x210 cm doors equipped with two hinges. For more information on the number of hinges to be used according to the weight and dimension of the door, please see the loading charts available on the website www.otlav.it.





- A 21 mm depth slot on the frame side makes it unique and enables its perfect integration in reduced spaces. No need to cut the architrave which can be flush mounted.
- Movement on 7 junction fulcrums equipped with bearing in plastic HT with high resistance and long life.
- Equipped with **3-way adjustments** that can be settled by means of just one 3 mm hex-spanner. Once installed, the door has natural sinking, Invisacta hinge allows to set the door back to the start position.
- Material of hinge: ZAMAK.
- Material of casing: thermoplastic polymer.
- The hinge is reversible.
- Outer casings protect the inner junction fulcrums against rubble coming from door installation works.
- The clamping screws, placed in the outer casings, are not used for hinge adjustment, therefore they remain stable for a long time.
- Aluminum caps available to conceal the screws.

Finishing



Hinge IN235120V704
Caps GC230010J102
Satinized Silver Plated



Hinge IN235120VN04
Caps GC230010J202
Satinized Nickel Plated



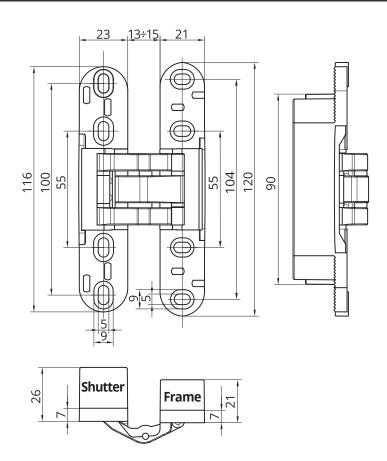
Hinge **IN235120H006**Caps **GC230010J102**Zinc Plated



Hinge IN2351209P14
Caps GC2300109P02
White Matt RAL 9016

IN232120 invisible hinge for 30 kg. doors





Capacity*	30 Kg.
Depth shutter side	26 mm
Depth frame side	21 mm
Door opening angle	180°
Height adjustment	± 2 mm
Depth adjustment	± 1 mm

^{*} Tested with 90x210 cm doors equipped with two hinges. For more information on the number of hinges to be used according to the weight and dimension of the door, please see the loading charts available on the website www.otlav.it.



- A 21 mm depth slot on the frame side makes it unique and enables its perfect integration in reduced spaces.
 No need to cut the architrave which can be flush mounted.
- · Material of levers: zamak.
- Material of casing: thermoplastic polymer.
- Equipped with caps to conceal the screws.
- The hinge can be fitted right and left.
- Movement on 7 junction fulcrums equipped with bearing in plastic HT with high resistance and long life.
- Equipped with height and depth adjustments.
- Compatible with millings of IN230120 and IN235120 hinges.



IN232120H003 A model



IN232120H006 **B** model

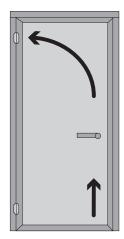
Side adjustment

The hinge marked with the letter "A" must be installed at the top; the hinge marked with the letter "B" must be installed at the bottom.

Once installed, it is natural for the door to drop slightly. If the IN232 hinges are installed correctly, it is possible to restore the door to its optimal position thanks to the difference between model "A" and "B".

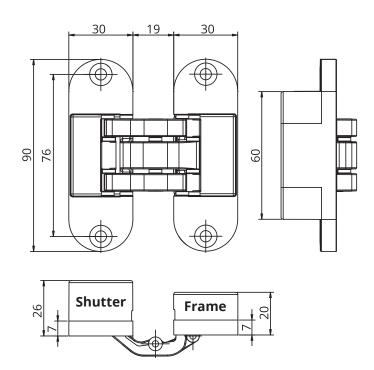






IN301090 invisible hinge for 40 kg. doors

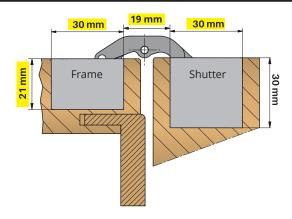




Capacity*	40 Kg.
Hinge height	90 mm
Width shutter side	30 mm
Width frame side	30 mm
Depth shutter side	30 mm
Depth frame side	21 mm
Door opening angle	180°

^{*} Tested with 90x210 cm doors equipped with two hinges. For more information on the number of hinges to be used according to the weight and dimension of the door, please see the loading charts available on the website www.otlav.it.





- A 21 mm depth slot on the frame side makes it unique and enables its perfect integration in reduced spaces. No need to cut the architrave which can be flush mounted.
- · Material of hinge: ZAMAK.
- The hinge is reversible, if mounted in the center of the door thickness, allow the reversibility of the door, thus enabling the optimization of the stock and logistics at installation.
- Movement on **7 junction fulcrums** equipped with bearing in plastic HT with high resistance and long life.
- Outer casings protect the inner junction fulcrums against rubble coming from door installation works.
- The clamping screws, placed in the outer casings, are not used for hinge adjustment, therefore they remain stable for a long time.

Finishing

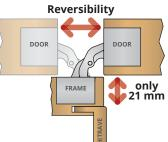


IN301090BO02 Bronze plated



IN301090V702 Satinized silver plated





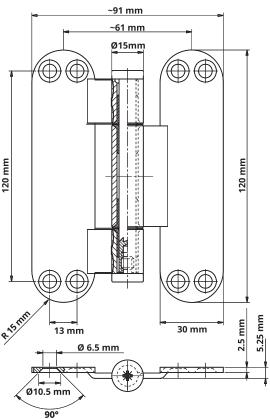
IN301 hinge allows at the same time:

Reversibility of the door with hinge mounted in the center of the door thickness.

No need to cut the architrave thanks to only 21 mm of frame slot depth. Patented EP-B2719851.

Cl335150N035 plate hinge for 40 kg. doors





Technical features

- The hinge is suitable to be installed on doors and frames with IN300, IN303 and IN305 millings.
- The hinge can be fitted right and left.
- Equipped with spacers that allows to prevent the natural sinking of the door.
- Kit composed by: 3 hinges, 4 green spacer, 4 red spacer and 24 screws

Technical data

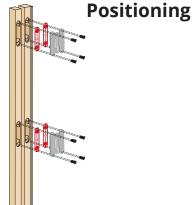
Capacity*

40 Kg.

* Tested with 90x210 cm doors equipped with three hinges. For more information on the number of hinges to be used according to the weight and dimension of the door, please see the loading charts available on the website www.otlav.it.

Finishing

Nickel plated



Accessories

Plate

Jigs



JR522

Fixing plate for IN310



MU230120G002

Aluminium jig for IN230, IN232 and IN235 hinges



Aluminium jig for IN300 and IN303 hinges

MU310190G002

Aluminium jig for IN310 hinges

MUINV500G004

Nylon jig for IN230, IN232 and IN235 hinges

MUINV500G002

Nylon jig for IN300 and IN303 hinges

MUINV500G006

Nylon jig for IN310 hinges



NP120040H502

Plate for IN300 and IN303 hinges

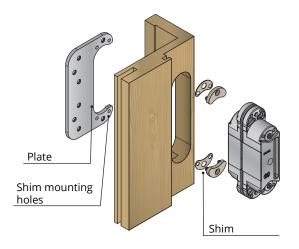
NP120040H504

Plate for IN230 and IN235 hinges



PP02

Shim to set up the plate NP120



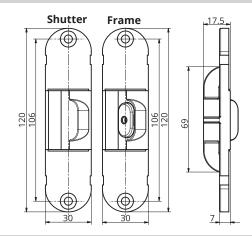


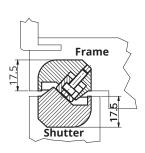
Adjustable door alignment device

- The device allows to keep the shutter aligned to the frame, avoiding in this way door deformities.
- Equipped with adjustable tension of the door jamb.
- Aluminum caps available to conceal the screws.

Al300 Compatible with millings of IN300, IN305 and IN303 hinges

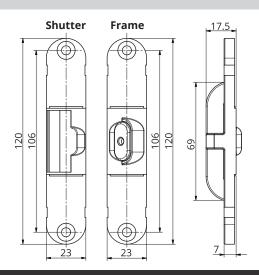


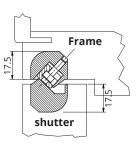




A1230 Compatible with millings of IN230 and IN235 hinges







COMPATIBILITY

Same millings, different hinges.

millings 23x120 mmh

IN230

Doors up to 60 kg.



IN235

Doors up to 40 kg.



IN232

Doors up to 30 kg.



AI230

door alignment device



millings 30x120 mmh

IN303

Doors up to 80 kg.



IN300

Doors up to 60 kg.



IN305

Doors up to 40 kg.



CI335

Doors up to 40 kg.



AI300

door alignment device



































Via Angelo Padovan, 2 31025 - Santa Lucia di Piave (TV) - Italy tel. +39 0438 4611 fax +39 0438 439252 www.otlav.it info@otlav.it











